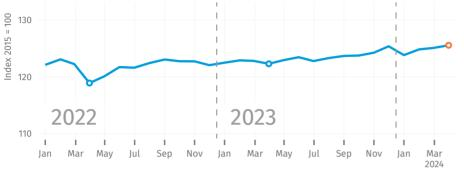


World Manufacturing Production April 2024

🐞 Global manufacturing

Global index of manufacturing production



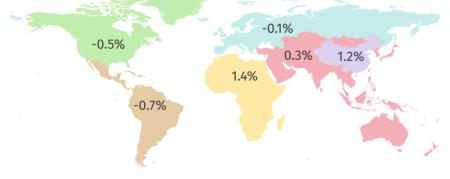
Compared to the previous month, global manufacturing grew by a solid



() |

Regional performance

Month-over-month growth rate of manufacturing production by region



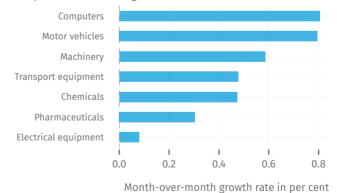
Northern America and Latin America and the Caribbean suffered the biggest losses in monthly comparison, while production in other regions increased or remained stalled.

Sectoral trends

Global index of manufacturing production by technology level 140 ndex 2015 = 100 130 120 110 2022 2023 ÷. Mar Jan Mar May Jul Sep Nov Jan Mar May Jul Sep Nov Jan 2024 Medium-high and high Other manufacturing technology industries industries

Monthly growth rate of higher-tech industries continues outperforming other manufacturing industries:

Medium-high and high tech: 0.6% Other manufacturing industries: 0.3% Global performance of higher-tech industries



All higher-tech industries grew in April 2024, although at different paces; computers and motor vehicles led the rank.

Note: This report is based on seasonally-adjusted series of official indices of industrial production (IIPs). Data used to create the infographic can be downloaded in this link while the full database of monthly IIPs can be accessed through the UNIDO Data Portal. Methodological details can be found in this document. For additional information, contact UNIDO Statistics.